V O L V O



VOLVO

VOLVO XC60

DIPLOMATIC SALES



р3	Volvo XC60 offer
p 4-5	Designs
р 6-7	Essential standard equipment
p 8-9	Trim levels
p 10-12	Wheels
p 13	Metallic paint
p 14	Interior
p 16	Option packs
p 17	Accessory packs
p 18	Options
p 19-21	Accessories
p 22	Extended Services
p 23	Delivery Pack
p 24-25	Technical specifications

MADE BY SWEDEN

VOLVO XC60 OFFER

	Engines	Transmission	Design	Power output hp/kW	CO ₂ emissions g/km	Electric consumption kWh/100 km	Electric range up to km	List price € excl. VAT	List price € incl. VAT BE	List price € incl. VAT LU ⁽¹⁾
VOLVO XC60										
ESSENTIA	L									
Plug-in hybrid petrol	T6 AWD	Automatic 8-speed	Bright	350/257	23-30	19,1	78	54.504,13	65.950	63.225
CORE										
Plug-in hybrid petrol	T6 AWD	Automatic 8-speed	Bright	350/257	23-30	19,1	78	56.115,70	67.900	65.094
Mild hybrid petrol	B4	Automatic 8-speed	Base	197/145	175-191	-	-	45.702,48	55.300	53.015
Mild hybrid diesel	B4	Automatic 8-speed	Base	197/145	160-176	-	-	47.520,66	57.500	55.124
Mild hybrid diesel	B4 AWD	Automatic 8-speed	Base	197/145	167-188	-	-	49.586,78	60.000	57.521
PLUS										
Plug-in hybrid petrol	T6 AWD	Automatic 8-speed	Bright or Dark	350/257	24-30	19,3	77	59.297,52	71.750	68.785
Plug-in hybrid petrol	T8 AWD	Automatic 8-speed	Bright or Dark	455/335	24-30	19,3	77	64.297,52	77.800	74.585
Mild hybrid petrol	B4	Automatic 8-speed	Dark	197/145	175-191	-	-	49.214,88	59.550	57.089
Mild hybrid diesel	B4	Automatic 8-speed	Dark	197/145	160-176	-	-	51.033,06	61.750	59.198
Mild hybrid diesel	B4 AWD	Automatic 8-speed	Dark	197/145	167-188	-	-	53.099,17	64.250	61.595
ULTIMATE										
Plug-in hybrid petrol	T6 AWD	Automatic 8-speed	Bright or Dark	350/257	23-30	19,3	77	63.099,17	76.350	73.195
Plug-in hybrid petrol	T8 AWD	Automatic 8-speed	Bright or Dark	455/335	23-30	19,3	77	68.099,17	82.400	78.995
Plug-in hybrid petrol	T8 AWD	Automatic 8-speed	Polestar Engineered	455/335	26-30	20,1	74	71.776,86	86.850	83.261
Mild hybrid petrol	B4	Automatic 8-speed	Dark	197/145	176-191	-	_	54.586,78	66.050	63.321
Mild hybrid diesel	B4	Automatic 8-speed	Dark	197/145	161-176	_	_	56.404,96	68.250	65.430
Mild hybrid diesel	B4 AWD	Automatic 8-speed	Dark	197/145	168-188	-	-	58.471,07	70.750	67.826

Vehicles destined for EEA. The models listed above are destined for the European Economic Area ('EEA') market. Volvo Cars does not guarantee the compatibility of these models with any rules or regulations applicable outside the EEA. If you export these models outside of the EEA or if you request us to do so for you, such export will take place at your own risk.

Export of vehicles. Export outside of the country of purchase in any event occurs at your risk and cost. The prices listed above are exclusive of freight charges, taxes, licenses and any other documentation related to the export of your vehicle outside of the country of purchase. In case of export, the dealer will request you to deposit the amount of VAT applicable in the country of purchase as a guarantee. The dealer will reimburse the relevant amount to you upon receipt of (i) proof that you are exempted from VAT in the country where the vehicle is registered, or (ii) proof that VAT has been paid in the country where the vehicle is registered.

(1) Prices. A delivery fee of € 250 (excl. VAT) will be added to the prices listed above for vehicles supplied in the Grand Duchy of Luxembourg. The above-listed prices are furthermore exclusive of dealer preparation fees. Therefore, additional charges may be applied at your delivery point. Finally, you will be responsible for the payment of VAT (as applicable in the country of first registration of your vehicle) and any other taxes, as well as any registration and similar fees, all to the extent applicable. For ease of reference, VAT as currently applicable in Belgium and the Grand Duchy of Luxembourg are listed above.

The Volvo XC60 has been approved in accordance with the World Harmonised Light Vehicle Test Procedure (WLTP), a new and more realistic test procedure for measuring the fuel consumption and CO_2 emissions of the car. The WLTP replaces the New European Driving Cycle test procedure, "NEDC", and takes account of the options and certain accessories in the car which have an impact on the weight and aerodynamics of the vehicle.



DESIGNS

BASE

For B4 petrol and B4 (AWD) diesel





BRIGHT

For T6/T8 AWD





DARK

For B4 petrol, B4 (AWD) diesel and T6/T8 AWD





POLESTAR ENGINEERED

For T8 AWD





DESIGNS

BASE

Grille with chrome frame and Glossy Black vertical strips

Bumpers and lower doors colour coordinated

Front air inlets with chrome finish

Chrome trim on side windows

Black integrated roof rails

18" wheels



BRIGHT

Glossy black grille with trim and vertical strips in chrome

Bumpers front/rear with chrome inlays

Front air inlets with chrome finish

Chrome strip on the doors (with Recharge logo in relief on T6/T8 AWD)

Chrome trim on side windows

Aluminium integrated roof rails

18" wheels (Essential/Core)

19" wheels (Plus)

20" wheels (Ultimate)



DARK

Grille with sporty design, frame and horizontal strips in Glossy Black

Bumpers front/rear with sporty design and elements in Glossy Black

Glossy Black trim on side windows

Glossy Black integrated roof rails

Glossy Black outer rear-view mirror caps

19" wheels (Plus)

20" wheels (Ultimate)



POLESTAR ENGINEERED

Grille with sporty design, frame and horizontal strips in Glossy Black

Bumpers front/rear with sporty design and elements in Glossy Black

Polestar Engineered emblem at front and rear Colour coordinated fender extenders

Glossy Black trim on side windows

Glossy Black integrated roof rails

Glossy Black outer rear-view mirror caps
Sport seats with Nappa leather/Open Grid textile upholstery

21" Polestar Engineered wheels

Gold-coloured safety belts

Gold-coloured valve caps

Polestar Engineered Optimisation of the complete powertrain, particularly throttle response, gearshift speed, off-throttle response, gearshift precision and gear hold, increased mid rev and more dynamic AWD torque

Polestar Engineered chassis lowered by 12 mm with Polestar Engineered suspension, stiffer springs and adjustable Öhlins® dampers with Dual Flow Valve technology

Polestar Engineered front strut bar

Akebono® front brake system with gold-coloured brake calipers front and rear



ESSENTIAL STANDARD EQUIPMENT

ESSENTIAL	Design	List price € excl. VAT	List price € incl. VAT BE	List price € incl. VAT LU	T6 AWD	T8 AWD	B4 petrol	B4 diesel	B4 AWD diesel
XC60 Essential equipment.	Bright	0,00	0	0	S	_		-	-

S = Standard | -= Not available

Lane Keeping Aid: helps the driver to stay in lane (active from 65 km/h), including Run-off Road Mitigation: helps prevent the vehicle from running off the road, with steering aid and braking intervention (active between 65 and 140 km/h)

Oncoming Lane Mitigation: helps the driver to avoid collisions with vehicles coming in the opposite direction by automatically adjusting the steering & Oncoming Mitigation by Braking: automatic braking system attenuating the impact of a head-on collision



City Safety system: helps the driver to avoid or attenuate collisions with other vehicles (including those coming in the opposite direction at crossroads), cyclists, pedestrians and large animals (active up to a speed difference of 50 km/h, day and night), including automatic steering assistance (Steer Assist system active between 50 and 100 km/h) and active braking intervention

Driver Alert Control (DAC): system that detects and warns of tiredness

Connected Safety technology including Slippery Road Alert and Hazard Light Alert

Automatic braking after a collision

Indirect Tyre Pressure Monitoring System (iTPMS)

Ultra-resistant structure of vehicle interior and roof in boron steel

Collapsible steering column

Height-adjustable seat belts in front and with pre-tensioners and load limiters front and rear

Run-off Road Protection: protection if the vehicle leaves the road, with path correction (Run-off Road Mitigation), including energy-absorbing front seat cushions

Frontal airbags including driver knee airbag, SIPS® side airbags and inflatable curtains

WHIPS® (Whiplash Injury Protection System): provides protection against injuries due to whiplash thanks to specific energy-absorbing backrests and seats and head restraints integrated into the front seats

Brake Pedal Release: automatic release of brake pedal, by means of a pyrotechnic device, in the event of an accident to attenuate injuries to feet, legs and back Emergency brake lights

Power-operated child safety lock on rear doors

Isofix anchorages for the outer positions of the rear seat

Front passenger airbag cut-off switch

DRIVER ASSISTANCE

Rear Park Assist with auto brake function

Cruise control with speed limiter (not with option 132)

Advanced Driver Assist System (ADAS) sensor platform

Road Sign Information (RSI) with Speed Limiter: display of road sign information with excess speed warning and automatic speed limiter

Ready to Drive notification: inform the driver via a sound and a visual notification if its car is still standing still even though the other car in front has moved a certain distance or exceeded a certain speed

Drive Modes: up to 5 modes (Comfort/Offroad for mild hybrids, Hybrid/Pure/Offroad/AWD/Power for plug-in hybrids and Hybrid/Pure/Offroad/AWD/Polestar for Polestar Engineered) with different parameters for the use of the combustion and/or electrical engine, throttle response, automatic gearbox, start/stop function, optional all-wheel drive, assisted steering, brakes, climate control and optional adaptive cruise control

MULTIMEDIA & CONNECTIVITY

12,3" driver information display with two display modes : $\underline{\mathsf{Calm}}$ and $\underline{\mathsf{Navi}}$

9" center display with touchscreen to control most of the functions

Infotainment system with Digital Services | 4 years subscription included to enjoy the different services;

- Google Maps: navigation and public charging stations locator directly on the centre display
- Google Assistant: speech and planning of route with "Hey, Google"
- Google Play Store: entertainment with access to a wide range of existing and coming in-car apps such as Spotify®
- remote fonctions via the Volvo Cars app
- data for the above services

Apple CarPlay®: access to third developers apps such as Waze® and WhatsApp®

OTA: Over The Air updates for the car

Wireless charging for smartphone in the central tunnel (electromagnetic induction technology only)

Integrated assistance service with E-Call function and SOS assistance service for emergencies

Volvo Cars services for roadside assistance via Volvo Assistance | 3 years subscription included $High\ Performance\ audio\ system\ with\ RDS\ radio,\ Internet\ radio,\ 10\ speakers\ (4\ tweeters,\ 2\ mid-range\ and\ 4\ woofers)\ and\ 220\ W\ amplifier$

DAB+ (Digital Audio Broadcasting)

4 USB-C connections: 2 in the central console and 2 at the rear of the tunnel console Bluetooth® hands-free telephone system and audio streaming

Controls integrated into steering wheel for driver display, cruise control, audio, telephone, optional navigation system and voice commands

PERSONAL SAFETY AND CONVENIENCE

Electric parking brake with Auto Hold (automatic brake at a standstill) and Hill Start Assist (assistance to start on a hill or slope) functions

External and internal approach lighting, turned on when the vehicle is unlocked

Follow Me Home safety lighting

Remote-controlled central locking, automatic door locking > 7 km/h (to be activated from the menu) and automatic unlocking after a collision

Comfort closing: simultaneous locking/unlocking and closing/opening of all the doors and windows, as well as the optional sunroof

ESSENTIAL STANDARD EQUIPMENT

Immobiliser

Two remote controls, including one "Care Key" which allows you to set a lower maximal speed (<180 km/h)

Tyre repair kit

CLIMATE CONTROL

Two-zone electric automatic climate control system with air vents at the rear, humidity sensor, air recirculation function and pollen filter

Pre-ventilation and post-climatisation function for the interior of the vehicle when the engine is switched off

Clean Zone: IAQS (Interior Air Quality System) to improve air quality inside the vehicle, with active filter

Front and rear wipers blades with integrated washers ("Aquablades")

Rain sensor with adjustable sensitivity level

VERSATILITY

Ticket holder on driver's side of the windscreen

Storage nets in backrest of front seats

Flat load floor with rear seat backrest folded down

Nylon safety net between the back seats and the luggage compartment

Luggage cover with load position function

Storage space beneath at the rear end seats for magazines, newspapers, tablet or small laptop (removed in combination with option 322)

Storage space beneath luggage compartment floor

Four folding load retainer eyelets in luggage compartment

INTERIOR

Manually operated Comfort front seats with fixed lumbar support, power-operated height adjustment and seat cushion incline adjustment

City Wave textile upholstery

Rear seat with folding two-split 60/40 backrest and central armrest with load hatch for long objects

Power folding rear head restraints

Power-operated two-way lumbar support in front seats

Aluminium front door sill moulding with Volvo logo

Textile floor mats at front and rear

Height- and depth-adjustable steering wheel with Silk Metal inlay

Interior lighting Plus, including illuminated vanity mirrors at front, dimmed lighting at front and floor lights at front

Interior rear-view mirror without trim, with automatic anti-glare function

12 V socket in the luggage compartment

Active Noise Control with EOE (Engine Order Enhancement) (only on mild hybrid petrol engines)

EXTERIOR

LED headlights with integrated T-shaped daytime running lights, automatic level adjustment, Active High Beam and automatic headlights

LED rear lights

18" alloy wheels with Recharge $^{\!\mathsf{TM}}$ all-season 18" tyres 235/60 R18

Dynamic chassis

Power retractable, heated outer rear-view mirrors with automatic dimming and integrated LED indicator

Roof spoiler

T6/T8 AWD PLUG-IN HYBRIDS ADDITIONAL STANDARD EQUIPMENT

RECHARGE

Tilt and slide panoramic sunroof with integrated power-operated sun curtain

Preconditioning to cool/heat the cabin to comfort temperature

Predictive Efficiency: function that optimises the use of the electric engine and the battery capacity based on the destination entered

One Pedal Drive: possibility to use only one pedal to accelerate or brake - just by lifting the pedal the driver can, on a short distance, slow the car all the way to standstill not having to use the brake pedal

Acoustic Vehicle Alerting System (AVAS) at slow speed

Aluminium front door sill moulding with Recharge logo (not on Polestar Engineered) $\,$

Air-ventilated subwoofer

Active Noise Control with EOE (Engine Order Enhancement) and EOR (Engine Order Reduction)

10A charging cable with Schuko socket (for domestic use), length 7 $\rm m$

Recharge AWD emblem at rear (not on Polestar Engineered)



TRIM LEVELS

CORE	Design	List price* € excl. VAT	List price* € incl. VAT BE	List price* € incl. VAT LU	T6 AWD	T8 AWD	B4 petrol	B4 diesel	B4 AWD diesel
Includes the XC60 Essential equipment supplemented	Base	0,00	0	0	-	_	S	S	S
by the specific XC60 Core equipment. Base or Bright Design depending on the engine.	Bright	1.611,57	1.950	1.869	Ο	-	-	-	-

^{*}Supplement already included in the prices per trim level as shown on page 3.

 $O = Option \mid S = Standard \mid - = Not available$

Power-operated tailgate	BASE
Front Park Assist	DESIGN
Heated front seats	
Heated rear seats	for B4 petrol and B4 (AWD) diesel
Heated steering wheel	
Keyless Entry: passive (un)locking, hands-free opening/closing of tailgate (foot movement under the rear bumper), LED entry lighting integrated in the door handles	OR
Air purifier (incl. Advanced air cleaner, Advanced filter, AQS and PM 2.5 sensor (APMS)) which removes up to 95% of all harmful PM 2.5 particles and pollen from the air in the car. Control and statistics via the central display or the Volvo Cars app	BRIGHT
Chrome side windows trim (standard on Bright)	DESIGN
	for T6 AWD

PLUS	Design	List price* € excl. VAT	List price* € incl. VAT BE	List price* € incl. VAT LU	T6 AWD	T8 AWD	B4 petrol	B4 diesel	B4 AWD diesel
Includes the XC60 Core equipment supplemented	Dark	3.512,40	4.250	4.074	_	_	0	0	0
by the specific XC60 Plus equipment. Bright or Dark Design can be chosen.	Bright or Dark	4.793,39	5.800	5.560	0	S	-	-	-

^{*}Supplement already included in the prices per trim level as shown on page 3.

 $O = Option \mid S = Standard \mid -= Not available$

19" alloy wheels with Recharge $^{\!\mathsf{TM}}$ all-season tyres 235/55 R19 Driver Assistance: consists of Adaptive Cruise Control, Pilot Assist and Emergency Stop Assist. Pilot Assist enables empowered driving on motorways and roads with side ground marking up to a speed of 130km/h. It supports you to comfortably follow the traffic flow and can provide pleasant steering support to keep the car centered in its lane. Emergency Stop Assist can bring the vehicle to a complete stop in lane in situations where the driver is not responding to hands-off warnings. Moritz leather upholstery Power-operated front passenger seat Power-operated driver seat with memory function for seat position and outer rear-view mirrors position (incl. automatic angling during parking) Power-operated four-way lumbar support in front seats Memory function for front passenger seat position Front seats with seat cushion extension and additional adjustment of the inclination for passenger seat cushion (manual extension in combination with manual seat(s), motorized in combination with electric seat(s)) Full LED directional headlights with adaptive automatic main beam (Active High Beam II) LED front fog lights (not available on T6/T8 AWD) High-pressure headlight washers Interior lighting Pro (very generous amount of interior lighting including dimmed lighting at Aluminium load sill protection

BRIGHT DESIGN for T6/T8 AWD

OR

DARK DESIGN

for B4 petrol, B4 (AWD) diesel and T6/T8 AWD

TRIM LEVELS

ULTIMATE	Design	List price* € excl. VAT	List price* € incl. VAT BE	List price* € incl. VAT LU	T6 AWD	T8 AWD	B4 petrol	B4 diesel	B4 AWD diesel
Includes the XC60 Plus equipment	Bright or Dark	3.801,65	4.600	4.410	-	0	-	-	_
supplemented by the specific XC60 Ultimate equipment. Bright, Dark or Polestar	Polestar Engineered	7.479,34	9.050	8.676	-	0	_	_	-
Engineered design can be chosen depending	Dark	8.884,30	10.750	10.306	-	-	0	0	0
on the engine.	Bright or Dark	8.595,04	10.400	9.970	0	-	-	-	-

^{*}Supplement already included in the prices per trim level as shown on page 3.

 $O = Option \mid - = Not available$

20" alloy wheels with tyres 255/45 R20 V

Tilt and slide panoramic sunroof with integrated power-operated sun curtain (standard on T6/T8 AWD)

Driver Awareness: advanced safety alert and intervention system, including BLIS (Blind Spot Information System with steering assistance), Rear Collision Warning with automatic emergency braking and Cross Traffic Alert (detection of vehicles coming from the side when reversing)

Four-zone electronic automatic climate control with additional air vents at the rear of the tunnel console (not available on T6/T8 AWD)

Head-up display, including Distance Alert

Upper part of the dashboard covered in simili-leather

Harman Kardon audio system with 14 speakers (4 tweeters, 5 mid-range, 2 woofers, 2 full-range surround and 1 ventilated subwoofer) and 12-channel 600W amplifier

BRIGHT DESIGN

for T6/T8 AWD

OR

DARK DESIGN

for B4 petrol, B4 (AWD) diesel and T6/T8 AWD

OR

POLESTAR ENGINEERED

DESIGN

for T8 AWD



PLUG-IN HYBRID WHEELS*

40" ALLOVANIETI C			List price € excl. VAT	List price € incl. VAT BE	List price € incl. VAT LU	ESSENTIAL	CORE	PLUS	ULTIMATE
18" ALLOY WHEELS	1098	18" 5-double spoke Black/Diamond Cut 235/60 R18 V tyres	0,00	0	0	•	•	-	_
19" ALLOY WHEELS									
	1261	19" 5-V spoke Black/Diamond Cut 235/55 R19 V tyres	702,48	850	815	0	0	٠	_
20" ALLOY WHEELS									
	1252	20" 6 spoke Black/Diamond Cut 255/45 R20 V tyres	1.404,96 702,48	1.700 850	1.630 815	-	0 -	0	•
21" ALLOY WHEELS									
	1203	21" 5-V spoke Matt Black/Diamond Cut	1.404,96	1.700	1.630	_		O ^{Bright} /-Dark	_
		255/40 R21 V tyres	702,48	850	815	-	-	_	OBright/_Dark
	1187	21" 5-double spoke	1.404,96	1.700	1.630	_	_	-Bright/ODark	-
		Matt Black/Diamond Cut 255/40 R21 V tyres	702,48	850	815	-	_	_	_Bright/ODark
22" ALLOY WHEELS	800143	22" 5-double spoke Matt Black/Diamond Cut 265/35 R22 V tyres Price includes colour-coordinated fender extenders	1.537,19	1.860	1.783	-	-	-	0
ALL-SEASON TYRES	1065	Recharge™ all-season tyres 18" (235/60 R18) or 19" (235/55 R19) replacing the standard tyres, exclusively available in combination with 18" or 19" wheels	0,00	0	0	•	•	•	-

POLESTAR ENGINEERED WHEELS

			List price € excl. VAT	List price € incl. VAT BE	List price € incl. VAT LU	ESSENTIAL	CORE	PLUS	ULTIMATE
21" ALLOY WHEELS	_	21" 5-Y spoke Black Polished, forged	0,00	0	0	_	_	-	•
		255/40 R21 V tyres							
22" ALLOY WHEELS									
	1152	22" 5-Y spoke Black Polished, forged 265/35 R22 V tyres	702,48	850	815	-	-	-	0

O = Option | \blacksquare = Included in trim level | - = Not available



MILD HYBRID WHEELS

			List price € excl. VAT	List price € incl. VAT BE	List price € incl. VAT LU	ESSENTIAL	CORE	PLUS	ULTIMATE
18" ALLOY WHEELS	4070	40115							
	1070	18" 5 spoke Silver 235/60 R18 V tyres	0,00	0	0	-	•	-	_
19" ALLOY WHEELS									
	1265	19" 5-double spoke Black/Diamond Cut 235/55 R19 V tyres	834,71	1.010	968	-	0	•	-
20" ALLOY WHEELS									
A SERVICE	1264	20" 5-Y spoke	1.537,19	1.860	1.783	_	0	_	•
		Black/Diamond Cut 255/45 R20 V tyres	702,48	850	815	-	-	0	•
21" ALLOY WHEELS									
	1187	21" 5-double spoke	1.404,96	1.700	1.630	_	-	0	_
		Matt Black/Diamond Cut 255/40 R21 V tyres	702,48	850	815	-	-	-	0
22" ALLOY WHEELS									
	800143	22" 5-double spoke Matt Black/Diamond Cut 265/35 R22 V tyres Price includes colour-coordinated fender extenders	1.537,19	1.860	1.783	-	-	-	0
ALL-SEASON TYRES									
A Wieg	1065	Recharge [™] all-season 18" (235/60 R18) or 19" tyres (235/55 R19) replacing the standard tyres, exclusively available in combination with 18" or 19" wheels	0,00	0	0	-	•	•	-
					O = Option	● = Included	in trim le	vel - =	Not available



METALLIC PAINT

		List price € excl. VAT	List price € incl. VAT BE	List price € incl. VAT LU	ESSENTIAL	CORE	PLUS	ULTIMATE
740	Vapour Grey Metallic	0,00	0	0	•	٠	•	Bright/Dark /_Polestar
717	Onyx Black	826,45	1.000	959	0			
	Metallic	495,87	600	575		0	0	0
723	Denim Blue	826,45	1.000	959	0			
720	Metallic	495,87	600	575	-	0	0	OBright/Dark /_Polestar
725*	Fusion Red	826,45	1.000	959	0			
	Metallic	495,87	600	575	_	0	0	OBright/Dark/_Polestar
728	Thunder Grey	826,45	1.000	959	0	_	_	_
	Metallic	495,87	600	575	-	0	0	Bright/Dark/ Polestar
731	Platinium Grey	826,45	1.000	959	0	-	_	-
	Metallic	495,87	600	575	-	0	0	OBright/Dark /_Polestar
735	Silver Dawn Metallic	826,45	1.000	959	0	-	-	_
	ivietallic	495,87	600	575	-	0	0	0
736	Bright Dusk	826,45	1.000	959	0	_	_	_
	Metallic	495,87	600	575	-	0	0	OBright/Dark/_Polestar
707	Crystal White	826,45	1.000	959	0	_	_	_
	Pearl Metallic	495,87	600	575	-	0	0	0

INTERIOR

		List price € excl. VAT	List price € incl. VAT BE	List price € incl. VAT LU	ESSENTIAL	CORE	PLUS	ULTIMATE
сомго	ORT SEATS, CITY WEAVE TEXTILE							
R7D0	Interior base colour and colour steering wheel: Charcoal	0,00	0	0	•		_	_
	Colour seats: Charcoal							
	Colour headlining: Blond							
	Inlays dashboard: aluminium Iron Ore							
	Gear lever knob covered in simili-leather with Silk Metal inlay							
	Steering wheel covered in simili-leather and integrated controls in Charcoal							
COMFO	ORT SEATS, MORITZ LEATHER							
	Interior base colour and colour steering wheel: Charcoal	1.322,31	1.600	1.534	0	0	•	Bright/Dark/_Pole
	Colour seats: Charcoal	,						- /
	Colour headlining: Blond							
	Inlays dashboard and central console: Metal Mesh aluminium							
	Gear lever knob covered in simili-leather with Silk Metal inlay							
	·							
	Steering wheel covered in simili-leather and integrated controls in Charcoal (Essential/Core) or Glossy Black (Plus/Ultimate)							
	(Essential: only with option 629 or option 212)							
ΠΑΟΟ	Interior base colour and colour steering wheel: Blond/Charcoal	1.446,28	1.750	1.678	0	0		
0,000	Colour seats: Blond	0,00	0	0	0	0	0	OBright/Dark/_Pol
	Colour seats. Blond Colour headlining: Blond	0,00	U	U	_	_	U	0//
	Inlays dashboard and central console: Drift Wood							
	,							
	Gear lever knob covered in simili-leather with Silk Metal inlay							
	Steering wheel covered in leather and integrated controls in Glossy Black							
	SEATS, NAPPA LEATHER/OPEN GRID TEXTILE/SIMILI-LEATHER							
RGOR	Interior base colour and colour steering wheel: Charcoal	330,58	400	383	-	-	0	OBright/Dark/ Po
	Colour seats: Charcoal							
	Colour headlining: Charcoal							
	Inlays dashboard and central console: aluminium Metal Mesh							
	Crystal gearshifter, hand made by Swedish glass maker Orrefors®							
	Sport steering wheel covered in simili-leather with stitching and integrated							
	controls in Glossy Black							
	Polestar Engineered: with gold-coloured safety belts							
COMFO	ORT SEATS, VENTILATED NAPPA LEATHER*							
RC00	Interior base colour and colour steering wheel: Charcoal	1.735,54	2.100	2.013	-	-	0	O ^{Bright/Dark} /-Pol
	Colour seats: Charcoal							
	Colour headlining: Blond							
	<u>-</u>							
	Inlays dashboard, doors and central console: Linear Lime Walnut							
	Inlays dashboard, doors and central console: Linear Lime Walnut Crystal gearshifter, hand made by Swedish glass maker Orrefors®							
	Inlays dashboard, doors and central console: Linear Lime Walnut							
	Inlays dashboard, doors and central console: Linear Lime Walnut Crystal gearshifter, hand made by Swedish glass maker Orrefors® Steering wheel covered in simili-leather and integrated controls in							
RC20	Inlays dashboard, doors and central console: Linear Lime Walnut Crystal gearshifter, hand made by Swedish glass maker Orrefors® Steering wheel covered in simili-leather and integrated controls in Glossy Black (Ultimate: only with 384 massage fonction)	1,735.54	2,100	2.013			0	OBright/Dark/_Pol
RC20	Inlays dashboard, doors and central console: Linear Lime Walnut Crystal gearshifter, hand made by Swedish glass maker Orrefors® Steering wheel covered in simili-leather and integrated controls in Glossy Black (Ultimate: only with 384 massage fonction) Interior base colour and colour steering wheel: Charcoal	1.735,54	2.100	2.013	-		0	OBright/Dark/_Pol
RC20	Inlays dashboard, doors and central console: Linear Lime Walnut Crystal gearshifter, hand made by Swedish glass maker Orrefors® Steering wheel covered in simili-leather and integrated controls in Glossy Black (Ultimate: only with 384 massage fonction) Interior base colour and colour steering wheel: Charcoal Colour seats: Amber	1.735,54	2.100	2.013	_	_	0	OBright/Dark/_Pol
RC20	Inlays dashboard, doors and central console: Linear Lime Walnut Crystal gearshifter, hand made by Swedish glass maker Orrefors® Steering wheel covered in simili-leather and integrated controls in Glossy Black (Ultimate: only with 384 massage fonction) Interior base colour and colour steering wheel: Charcoal Colour seats: Amber Colour headlining: Charcoal	1.735,54	2.100	2.013	_	_	0	OBright/Dark/_Pol
RC20	Inlays dashboard, doors and central console: Linear Lime Walnut Crystal gearshifter, hand made by Swedish glass maker Orrefors® Steering wheel covered in simili-leather and integrated controls in Glossy Black (Ultimate: only with 384 massage fonction) Interior base colour and colour steering wheel: Charcoal Colour seats: Amber Colour headlining: Charcoal Inlays dashboard and central console: Linear Lime Walnut wood	1.735,54	2.100	2.013	-	_	0	O ^{Bright/Dark} ∕_Pol
RC20	Inlays dashboard, doors and central console: Linear Lime Walnut Crystal gearshifter, hand made by Swedish glass maker Orrefors® Steering wheel covered in simili-leather and integrated controls in Glossy Black (Ultimate: only with 384 massage fonction) Interior base colour and colour steering wheel: Charcoal Colour seats: Amber Colour headlining: Charcoal Inlays dashboard and central console: Linear Lime Walnut wood Crystal gearshifter, hand made by Swedish glass maker Orrefors®	1.735,54	2.100	2.013	-	-	0	O ^{Bright/Dark} /_Pol
RC20	Inlays dashboard, doors and central console: Linear Lime Walnut Crystal gearshifter, hand made by Swedish glass maker Orrefors® Steering wheel covered in simili-leather and integrated controls in Glossy Black (Ultimate: only with 384 massage fonction) Interior base colour and colour steering wheel: Charcoal Colour seats: Amber Colour headlining: Charcoal Inlays dashboard and central console: Linear Lime Walnut wood Crystal gearshifter, hand made by Swedish glass maker Orrefors® Steering wheel covered in simili-leather and integrated controls in	1.735,54	2.100	2.013	-	-	0	O Bright/Dark/_Pol
RC20	Inlays dashboard, doors and central console: Linear Lime Walnut Crystal gearshifter, hand made by Swedish glass maker Orrefors® Steering wheel covered in simili-leather and integrated controls in Glossy Black (Ultimate: only with 384 massage fonction) Interior base colour and colour steering wheel: Charcoal Colour seats: Amber Colour headlining: Charcoal Inlays dashboard and central console: Linear Lime Walnut wood Crystal gearshifter, hand made by Swedish glass maker Orrefors® Steering wheel covered in simili-leather and integrated controls in Glossy Black	1.735,54	2.100	2.013	-	-	0	O Bright/Dark/_Pol
	Inlays dashboard, doors and central console: Linear Lime Walnut Crystal gearshifter, hand made by Swedish glass maker Orrefors® Steering wheel covered in simili-leather and integrated controls in Glossy Black (Ultimate: only with 384 massage fonction) Interior base colour and colour steering wheel: Charcoal Colour seats: Amber Colour headlining: Charcoal Inlays dashboard and central console: Linear Lime Walnut wood Crystal gearshifter, hand made by Swedish glass maker Orrefors® Steering wheel covered in simili-leather and integrated controls in Glossy Black (Ultimate: only with 384 massage fonction)				-	-	0	
	Inlays dashboard, doors and central console: Linear Lime Walnut Crystal gearshifter, hand made by Swedish glass maker Orrefors® Steering wheel covered in simili-leather and integrated controls in Glossy Black (Ultimate: only with 384 massage fonction) Interior base colour and colour steering wheel: Charcoal Colour seats: Amber Colour headlining: Charcoal Inlays dashboard and central console: Linear Lime Walnut wood Crystal gearshifter, hand made by Swedish glass maker Orrefors® Steering wheel covered in simili-leather and integrated controls in Glossy Black (Ultimate: only with 384 massage fonction) Interior base Colour: Blond/Charcoal	1.735,54	2.100	2.013	-	-	0	
	Inlays dashboard, doors and central console: Linear Lime Walnut Crystal gearshifter, hand made by Swedish glass maker Orrefors® Steering wheel covered in simili-leather and integrated controls in Glossy Black (Ultimate: only with 384 massage fonction) Interior base colour and colour steering wheel: Charcoal Colour seats: Amber Colour headlining: Charcoal Inlays dashboard and central console: Linear Lime Walnut wood Crystal gearshifter, hand made by Swedish glass maker Orrefors® Steering wheel covered in simili-leather and integrated controls in Glossy Black (Ultimate: only with 384 massage fonction) Interior base Colour: Blond/Charcoal Colour seats: Blond				-	-	0	
	Inlays dashboard, doors and central console: Linear Lime Walnut Crystal gearshifter, hand made by Swedish glass maker Orrefors® Steering wheel covered in simili-leather and integrated controls in Glossy Black (Ultimate: only with 384 massage fonction) Interior base colour and colour steering wheel: Charcoal Colour seats: Amber Colour headlining: Charcoal Inlays dashboard and central console: Linear Lime Walnut wood Crystal gearshifter, hand made by Swedish glass maker Orrefors® Steering wheel covered in simili-leather and integrated controls in Glossy Black (Ultimate: only with 384 massage fonction) Interior base Colour: Blond/Charcoal Colour seats: Blond Colour headlining: Blond				-	-	0	
	Inlays dashboard, doors and central console: Linear Lime Walnut Crystal gearshifter, hand made by Swedish glass maker Orrefors® Steering wheel covered in simili-leather and integrated controls in Glossy Black (Ultimate: only with 384 massage fonction) Interior base colour and colour steering wheel: Charcoal Colour seats: Amber Colour headlining: Charcoal Inlays dashboard and central console: Linear Lime Walnut wood Crystal gearshifter, hand made by Swedish glass maker Orrefors® Steering wheel covered in simili-leather and integrated controls in Glossy Black (Ultimate: only with 384 massage fonction) Interior base Colour: Blond/Charcoal Colour seats: Blond				-	-	0	
	Inlays dashboard, doors and central console: Linear Lime Walnut Crystal gearshifter, hand made by Swedish glass maker Orrefors® Steering wheel covered in simili-leather and integrated controls in Glossy Black (Ultimate: only with 384 massage fonction) Interior base colour and colour steering wheel: Charcoal Colour seats: Amber Colour headlining: Charcoal Inlays dashboard and central console: Linear Lime Walnut wood Crystal gearshifter, hand made by Swedish glass maker Orrefors® Steering wheel covered in simili-leather and integrated controls in Glossy Black (Ultimate: only with 384 massage fonction) Interior base Colour: Blond/Charcoal Colour seats: Blond Colour headlining: Blond				-	-	0	O Bright/Dark/_Pol
	Inlays dashboard, doors and central console: Linear Lime Walnut Crystal gearshifter, hand made by Swedish glass maker Orrefors® Steering wheel covered in simili-leather and integrated controls in Glossy Black (Ultimate: only with 384 massage fonction) Interior base colour and colour steering wheel: Charcoal Colour seats: Amber Colour headlining: Charcoal Inlays dashboard and central console: Linear Lime Walnut wood Crystal gearshifter, hand made by Swedish glass maker Orrefors® Steering wheel covered in simili-leather and integrated controls in Glossy Black (Ultimate: only with 384 massage fonction) Interior base Colour: Blond/Charcoal Colour seats: Blond Colour headlining: Blond Inlays dashboard and central console: Drift Wood				-	-	0	
	Inlays dashboard, doors and central console: Linear Lime Walnut Crystal gearshifter, hand made by Swedish glass maker Orrefors® Steering wheel covered in simili-leather and integrated controls in Glossy Black (Ultimate: only with 384 massage fonction) Interior base colour and colour steering wheel: Charcoal Colour seats: Amber Colour headlining: Charcoal Inlays dashboard and central console: Linear Lime Walnut wood Crystal gearshifter, hand made by Swedish glass maker Orrefors® Steering wheel covered in simili-leather and integrated controls in Glossy Black (Ultimate: only with 384 massage fonction) Interior base Colour: Blond/Charcoal Colour seats: Blond Colour headlining: Blond Inlays dashboard and central console: Drift Wood Crystal gearshifter, hand made by Swedish glass maker Orrefors®				-	-	0	
UCOO	Inlays dashboard, doors and central console: Linear Lime Walnut Crystal gearshifter, hand made by Swedish glass maker Orrefors® Steering wheel covered in simili-leather and integrated controls in Glossy Black (Ultimate: only with 384 massage fonction) Interior base colour and colour steering wheel: Charcoal Colour seats: Amber Colour headlining: Charcoal Inlays dashboard and central console: Linear Lime Walnut wood Crystal gearshifter, hand made by Swedish glass maker Orrefors® Steering wheel covered in simili-leather and integrated controls in Glossy Black (Ultimate: only with 384 massage fonction) Interior base Colour: Blond/Charcoal Colour seats: Blond Colour headlining: Blond Inlays dashboard and central console: Drift Wood Crystal gearshifter, hand made by Swedish glass maker Orrefors® Steering wheel covered in leather and integrated controls in Glossy Black				-	-	0	
UCOO	Inlays dashboard, doors and central console: Linear Lime Walnut Crystal gearshifter, hand made by Swedish glass maker Orrefors® Steering wheel covered in simili-leather and integrated controls in Glossy Black (Ultimate: only with 384 massage fonction) Interior base colour and colour steering wheel: Charcoal Colour seats: Amber Colour headlining: Charcoal Inlays dashboard and central console: Linear Lime Walnut wood Crystal gearshifter, hand made by Swedish glass maker Orrefors® Steering wheel covered in simili-leather and integrated controls in Glossy Black (Ultimate: only with 384 massage fonction) Interior base Colour: Blond/Charcoal Colour seats: Blond Colour headlining: Blond Inlays dashboard and central console: Drift Wood Crystal gearshifter, hand made by Swedish glass maker Orrefors® Steering wheel covered in leather and integrated controls in Glossy Black (Ultimate: only with 384 massage fonction)				-	-		
UC00	Inlays dashboard, doors and central console: Linear Lime Walnut Crystal gearshifter, hand made by Swedish glass maker Orrefors® Steering wheel covered in simili-leather and integrated controls in Glossy Black (Ultimate: only with 384 massage fonction) Interior base colour and colour steering wheel: Charcoal Colour seats: Amber Colour headlining: Charcoal Inlays dashboard and central console: Linear Lime Walnut wood Crystal gearshifter, hand made by Swedish glass maker Orrefors® Steering wheel covered in simili-leather and integrated controls in Glossy Black (Ultimate: only with 384 massage fonction) Interior base Colour: Blond/Charcoal Colour seats: Blond Colour headlining: Blond Inlays dashboard and central console: Drift Wood Crystal gearshifter, hand made by Swedish glass maker Orrefors® Steering wheel covered in leather and integrated controls in Glossy Black (Ultimate: only with 384 massage fonction) Steats, WOOL BLEND Interior base colour and colour steering wheel: Charcoal	1.735,54	2.100	2.013	-	-		OBright/Dark/_Pol
UC00 SPORT	Inlays dashboard, doors and central console: Linear Lime Walnut Crystal gearshifter, hand made by Swedish glass maker Orrefors® Steering wheel covered in simili-leather and integrated controls in Glossy Black (Ultimate: only with 384 massage fonction) Interior base colour and colour steering wheel: Charcoal Colour seats: Amber Colour headlining: Charcoal Inlays dashboard and central console: Linear Lime Walnut wood Crystal gearshifter, hand made by Swedish glass maker Orrefors® Steering wheel covered in simili-leather and integrated controls in Glossy Black (Ultimate: only with 384 massage fonction) Interior base Colour: Blond/Charcoal Colour seats: Blond Colour headlining: Blond Inlays dashboard and central console: Drift Wood Crystal gearshifter, hand made by Swedish glass maker Orrefors® Steering wheel covered in leather and integrated controls in Glossy Black (Ultimate: only with 384 massage fonction) Steering wheel covered in leather and integrated controls in Glossy Black (Ultimate: only with 384 massage fonction)	1.735,54	2.100	2.013	-	-		O ^{Bright/Dark} /_Po
UC00 SPORT	Inlays dashboard, doors and central console: Linear Lime Walnut Crystal gearshifter, hand made by Swedish glass maker Orrefors® Steering wheel covered in simili-leather and integrated controls in Glossy Black (Ultimate: only with 384 massage fonction) Interior base colour and colour steering wheel: Charcoal Colour seats: Amber Colour headlining: Charcoal Inlays dashboard and central console: Linear Lime Walnut wood Crystal gearshifter, hand made by Swedish glass maker Orrefors® Steering wheel covered in simili-leather and integrated controls in Glossy Black (Ultimate: only with 384 massage fonction) Interior base Colour: Blond/Charcoal Colour seats: Blond Colour headlining: Blond Inlays dashboard and central console: Drift Wood Crystal gearshifter, hand made by Swedish glass maker Orrefors® Steering wheel covered in leather and integrated controls in Glossy Black (Ultimate: only with 384 massage fonction) Steering wheel covered in leather and integrated controls in Glossy Black (Ultimate: only with 384 massage fonction) SEATS, WOOL BLEND Interior base colour and colour steering wheel: Charcoal Colour seats: Midnight Zink Colour headlining: Charcoal	1.735,54	2.100	2.013	-	-		O ^{Bright/Dark} /_Po
UC00 SPORT	Inlays dashboard, doors and central console: Linear Lime Walnut Crystal gearshifter, hand made by Swedish glass maker Orrefors® Steering wheel covered in simili-leather and integrated controls in Glossy Black (Ultimate: only with 384 massage fonction) Interior base colour and colour steering wheel: Charcoal Colour seats: Amber Colour headlining: Charcoal Inlays dashboard and central console: Linear Lime Walnut wood Crystal gearshifter, hand made by Swedish glass maker Orrefors® Steering wheel covered in simili-leather and integrated controls in Glossy Black (Ultimate: only with 384 massage fonction) Interior base Colour: Blond/Charcoal Colour seats: Blond Colour headlining: Blond Inlays dashboard and central console: Drift Wood Crystal gearshifter, hand made by Swedish glass maker Orrefors® Steering wheel covered in leather and integrated controls in Glossy Black (Ultimate: only with 384 massage fonction) SEATS, WOOL BLEND Interior base colour and colour steering wheel: Charcoal Colour seats: Midnight Zink Colour headlining: Charcoal Inlays dashboard and central console: Drift Wood	1.735,54	2.100	2.013				OBright/Dark/_Pol
UC00	Inlays dashboard, doors and central console: Linear Lime Walnut Crystal gearshifter, hand made by Swedish glass maker Orrefors® Steering wheel covered in simili-leather and integrated controls in Glossy Black (Ultimate: only with 384 massage fonction) Interior base colour and colour steering wheel: Charcoal Colour seats: Amber Colour headlining: Charcoal Inlays dashboard and central console: Linear Lime Walnut wood Crystal gearshifter, hand made by Swedish glass maker Orrefors® Steering wheel covered in simili-leather and integrated controls in Glossy Black (Ultimate: only with 384 massage fonction) Interior base Colour: Blond/Charcoal Colour seats: Blond Colour headlining: Blond Inlays dashboard and central console: Drift Wood Crystal gearshifter, hand made by Swedish glass maker Orrefors® Steering wheel covered in leather and integrated controls in Glossy Black (Ultimate: only with 384 massage fonction) Steering wheel covered in leather and integrated controls in Glossy Black (Ultimate: only with 384 massage fonction) SEATS, WOOL BLEND Interior base colour and colour steering wheel: Charcoal Colour seats: Midnight Zink Colour headlining: Charcoal	1.735,54	2.100	2.013	-	-		O ^{Bright/Dark} /_Po

^{*}Includes lateral support for electric seats at front - ventilated and perforated seats only at front.



OPTION PACKS

PARK ASSIST PACK		€ excl. VAT	List price € incl. VAT BE	List price € incl. VAT LU	ESSENTIAL	CORE	PLUS	ULTIMATE
691 Front Park Assist								
PB010		247,93	300	288	0	•	•	•
			_		nd rear)			
P0004		950,41	1.150	1.102	-	Ο	•	•
DRIVER ASSIST PAG	CK Onsists of Adaptive Cruise Co	atrol Dilat Assist	and Emorganov	Stop Assist Dil	ot Assist analy	los ampowa	rod driving o	2
motorways and road pleasant steering su	ds with side ground marking upport to keep the car centered out responding to hands-off w	p to a speed of 1 d in its lane. Eme	30km/h. It supp	orts you to com	fortably follow	v the traffic f	low and can	provide
P0005		619,83	750	719	0	0	•	•
	dvanced safety alert and inter ing with automatic emergenc sing)							
752 Heated rear seats (c	standard on Polestar Enginee uter seating positions) eel (standard on Polestar Eng							
P0008		619,83	750	719	0	•	•	•
WINTER PACK EXTENSIO 322 Child booster cushic positions in rear sea (replaces option 752)	ons integrated into outer t, two height levels	Supplement 0,00	Supplement 0	Supplement 0	0	-	-	-
	5.J.							
212 Power-operated fou 385 Memory function fo 1101 Front seats with sea		seats n ional adjustment	of the inclinatio					

ACCESSORY PACKS

	List price € excl. VAT	List price € incl. VAT BE	List price € incl. VAT LU	ESSENTIAL	CORE	PLUS	ULTIMATE
PROTECTION PACK A00112 Moulded plastic load compartment protection A00456 Bumper cover made of stainless steel A00492 / A01291 Rubber floor mat front and rear							
A00217 Anti-theft wheel locks	334,71	405	388	0	0	0	0
TRAVEL PACK							
A00104 Aluminium transversal roof bars A00111 Lock kit - one key system A01241 Roofbox 'Travel Active 500', glossy black (500L, 2	215x92x44 cm)						
PA002	913,22	1.105	1.059	0	0	0	0
BICYCLE PACK A00104 Aluminium transversal roof bars A00111 Lock kit - one key system A00025 Bicycle holder with frame bracket (aluminium), to	be fitted on load	l carrier (1 bicycle	e)				
PA004	363,64	440	422	0	0	0	0
CONVENIENCE PACK A00087 Glasses holder A00761 Wool neck cushion (Charcoal) A00106 Luggage net to be attached to load securing eyele A01247 Charging cable storage bag	ts						
PA006	161,16	195	187	0	-/O ^{T6}	-/O ^{T6/T8}	-/O ^{T6/T8}
DOG PACK A00078 Dog gate A00189 Steel protective grille between the load compartment divider A00056 Load compartment divider A00464 Load Liner	ent and the rea	r seat					

O = Option | - = Not available | T6/T8 = Only for T6/T8 AWD



OPTIONS

		List price € excl. VAT	List price € incl. VAT BE	List price € incl. VAT LU	ESSENTIAL	CORE	PLUS	ULTIMATE
RECHA	ARGE							
994	16 A charging cable cord with CEE socket (for blue industrial socket), length 7 metres (replaces the standard charging cable, not with option 1248)	0,00	0	0	0	-/O ^{T6}	-/O ^{T6/T8}	-/O ^{T6/T8}
1248	16 A charging cable, Mode 3, with Mennekes socket (for charging point), length 6 metres (replaces the standard charging cable, not with option 994)	0,00	0	0	0	-/O ^{T6}	-/O ^{T6/T8}	-/O ^{T6/T8}
DRIVE	R ASSISTANCE							
139	360° Park Assist Camera with bird's-eye view incl. Park Assist front, rear and side (replaces standard Front Park Assist and Rear Park Assist Camera)	537,19	650	623	-	-	0	0
1000	Air suspension with automatic level adjustment and FOUR-C advanced electronically-controlled shock absorption system (exceptional driving comfort, handling and road holding and maximum stability when towing, constantly adapting to the conditions), to be configured using the Drive Modes	2.033,06	2.460	2.358	-	-	-	0
SAFET	Y & PROTECTION							
140	Volvo Guard alarm with movement and inclination sensor	454,55	550	527	0	0	0	0
165	Temporary spare wheel, T125/80 R18 (replaces the tyre repair kit)	132,23	160	153	_	O/- ^{T6}	O/-T6/T8	O/-T6/T8
236	Laminated side and rear windows	826,45	1.000	959	-	-	-	0
322	Child booster cushions integrated into outer positions in rear seat, two height levels (replaces heated rear seats standard from Core)	0,00	0	0	-	0	0	0
EXTER	IOR							
30	Tilt and slide panoramic sunroof with integrated power-operated sun curtain	1.280,99	1.550	1.486		-/●™	O/ T6/T8	
179	Dark tinted glass for rear windows	380,17	460	441	0	0	0	0
SEATS								
384	Massage function in front seats (only with ventilated Nappa leather xCx0)	578,51	700	671	-	-	-	$O^{Bright/Dark}/-Polestar$
CLIMA	TISATION							
273	Parking heater with timer, pre-ventilation and climate comfort maintenance function (also to be activated via the Volvo Cars app)	752,07	910	872	-	O/- ^{T6}	O/-T6/T8	O/= ^{T6/T8}
871	Heated windscreen with power-operated defrosting function	206,61	250	240	-	0	0	-
1074	Air purifier (incl. Advanced air cleaner, Advanced filter, AQS and PM 2.5 sensor (APMS)) which removes up to 95% of all harmful PM 2.5 particles and pollen from the air in the car. Control and statistics via the central display or the Volvo Cars app	231,40	280	268	0	•	•	•
PACK	& LOAD							
1028	Semi-automatic retractable tow bar with 13-pin socket (includes Trailer Stability Assist system)	950,41	1.150	1.102	0	0	0	0
AUDIO								
1033	Harman Kardon audio system with 14 speakers (4 tweeters, 5 mid-range, 2 woofers, 2 full-range surround and 1 ventilated subwoofer) and 12-channel 600W amplifier	727,27	880	844	_	_	0	•
553	Bowers & Wilkins audio system with 15 speakers (1 tweeter-on-top, 4 tweeters, mid-range, 2 bass/mid-range, 2 full-range surround, 2 woofers and 1 ventilated subwoofer) and 15-channel 1410W amplifier	2.247,93	2.720	2.608	_	-	_	0

 $O=Option \mid \emptyset = Included in trim \ level \mid -=Not \ available \mid T6/T8 = Only \ for \ T6/T8 \ AWD \mid Bright/Dark = Only \ for \ Bright/Dark = Only \ for \ Polestar = Only \ for \ Polestar \ Engineered \ AWD \ Polestar = Only \ for \ Polestar \ Engineered \ Polestar \ Polestar$



ACCESSORIES

		List price € excl. VAT	List price € incl. VAT BE	List price € incl. VAT LU	ESSENTIAL	CORE	PLUS	ULTIMATE
RECHARG	iE							
A01247	Charging cable storage bag	53,72	65	62	0	-/O ^{T6}	-/O ^{T6/T8}	-/O ^{T6/T8}
A01150	Charging cord 1P 10A with Schuko socket (for domestic use), length 7 metres	342,98	415	398	0	-/O ^{T6}	-/O ^{T6/T8}	-/O ^{T6/T8}
A01152	Charging cord 1P 16A with CEE socket (for blue industrial socket, 3 pins), length 7 metres	342,98	415	398	0	-/O ^{T6}	-/O ^{T6/T8}	-/O ^{T6/T8}
A01154	Charging cord 1P 16A mode 3 (type 2) with Mennekes socket (for charging point), length 7 metres	342,98	415	398	0	-/O ^{T6}	-/O ^{T6/T8}	-/O ^{T6/T8}
A01354	Charging cord 3P 16A with CEE socket (for red industrial socket, 5 pins), length 6 metres	429,75	520	499	0	-/O ^{T6}	-/O ^{T6/T8}	-/O ^{T6/T8}
A01355	Charging cord 3 P 16A mode 3 (type 2) with Mennekes socket (for charging point), length 6 metres $$	342,98	415	398	0	-/O ^{T6}	-/O ^{T6/T8}	-/O ^{T6/T8}
-	Intelligent charging card 13A with Schuko or CEE socket, length 5 meters	599,17	725	695	0	-/O ^{T6}	-/O ^{T6/T8}	-/O ^{T6/T8}
A01230	Wallbox (up to 22 kW) including standard installation*	1.896,69	2.295	2.200	0	-/O ^{T6}	-/O ^{T6/T8}	-/O ^{T6/T8}
LUGGAGE	COMPARTMENT							
A00112	Moulded plastic load compartment protection	119,83	145	139	0	0	0	0
A00382	Reversible and foldable load compartment floor mat	169,42	205	197	0	0	0	0
A00106	Luggage net to be attached to load securing eyelets	53,72	65	62	0	0	0	0
A00053	Load liner	169,42	205	197	0	0	0	0
A00189	Steel protective grille between the load compartment and the rear seat; can be folded up to the roof	239,67	290	278	0	0	0	0
A00056	Load compartment divider	198,35	240	230	0	0	0	0
A00078	Dog gate (only in combination with the steel protective grille and load compartment divider)	239,67	290	278	0	0	0	0
A00464	Load Liner, Dog Gate	66,12	80	77	0	0	0	0
COMFORT	Г							
A00492	Rubber floor mat front and rear	111,57	135	129	_	O/-T6	O/-T6/T8	O/-T6/T8
A01291	Rubber floor mat front and rear	111,57	135	129	0	-/O _{T6}	-/O ^{T6/T8}	-/O ^{T6/T8}
A00744	Sunshade for windscreen	111,57	135	129	0	0	0	0
A00087	Glasses holder	45,45	55	53	0	0	0	0
A00530	Ashtray	33,06	40	38	0	0	0	0
A01130	Front seat cover	111,57	135	129	0	0	0	0
A00761	Textile neck cushion (Charcoal)	53,72	65	62	0	0	0	0
A00763	Nubuck neck cushion (Blond)	53,72	65	62	0	0	0	0
A00769	Textile cushion (Charcoal)	53,72	65	62	0	0	0	0
A00770	Leather cushion (Charcoal)	74,38	90	86	0	0	0	0
A00771	Leather cushion (Blond)	74,38	90	86	0	0	0	0

^{*} Indicative pricing for charging station with 1 fixed cable of 5m or socket and loadbalancing module. A standard installation includes an installation check by phone, wall or pole mounted (max 1 meter ground works), circuit breaker, fuses, 10m cable, 10m data cable, 10m tube, if necessary a supplementary small electricity cabinet, explanation, electric scheme, legal control. No demolition or excavation works included. Final price through tailormade offer based on onsite visit.

O = Option | - = Not available |T6/T8 = Only for T6/T8 AWD



ACCESSORIES

		List price € excl. VAT	List price € incl. VAT BE	List price € incl. VAT LU	ESSENTIAL	CORE	PLUS	ULTIMATE
DESIGN								
A00456	Bumper cover made of stainless steel	132,23	160	153	0	0	0	0
A00458*	Integrated running boards in brushed stainless steel	1.239,67	1.500	1.438	0	0	0	0
A00594	Illuminated tailgate scuff plate, Charcoal	392,56	475	455	0	0	0	0
VERSATIL	ITY							
A00463*	Preparation for mounting tow bar as accessory	0,00	0	0	0	0	0	0
	Semi-automatic retractable tow bar with 13-pin outlet (Trailer Stability Assist system included)	950,41	1.150	1.102	0	0	0	0
A01238	Folding bicycle holder on tow bar for two bicycles (Fix4Bike)	652,89	790	757	0	0	0	0
A01239	Bicycle holder on tow bar for three bicycles (Fix4Bike)	673,55	815	781	0	0	0	0
A00017	Adapter for extra bike (only in combination with A01239)	119,83	145	139	0	0	0	0
A00104	Aluminium transversal roof bars	239,67	290	278	0	0	0	0
A01240	Roofbox 'Travel 400', glossy black (400L, 175x87x46 cm)	632,23	765	733	0	0	0	0
A01241	Roofbox 'Travel Active 500', glossy black (500L, 215x92x44 cm)	719,01	870	834	0	0	0	0
A01399	Roofbox 'Travel Premier 430', glossy black (430L, 223x94x30 cm), with LED lighting	913,22	1.105	1.059	0	0	0	0
A00221	Ski holder, (4 pairs of skis) to mount on roof bars	152,89	185	177	0	0	0	0
A00219	Ski holder, (6 pairs of skis) to mount on roof bars	198,35	240	230	0	0	0	0
A01143	Retractable ski holder, to mount on roof bars	173,55	210	201	0	0	0	0
A00025	Bicycle holder with frame bracket (aluminium), to be fitted on load carrier (1 bicycle)	119,83	145	139	0	0	0	0
A00111	Lock kit - one key system	53,72	65	62	0	0	0	0
A00631	Jumper cables	45,45	55	53	_	O/- ^{T6}	O/-T6/T8	O/- ^{T6/T8}

^{*}Accessories that impact on the weight and aerodynamics of the car and consequently the fuel consumption and CO_2 emissions measured in accordance with the WLTP.

O = Option | - = Not available |T6/T8 = Only for T6/T8 AWD



ACCESSORIES

0		List price € excl. VAT	List price € incl. VAT BE	List price € incl. VAT LU	ESSENTIAL	CORE	PLUS	ULTIMATE
CHILD SAI			105					
A00676		152,89	185	177	0	0	0	0
A00096	Kick guard with storage pockets	53,72	65	62	0	0	0	0
A00379	Booster seat with detachable backrest in wool (15-36 kg)	219,01	265	254	0	0	0	0
A00329	Child seat group 2/3 (15-36 kg) with Isofix anchorage	285,12	345	331	0	0	0	0
A00328	Child seat group 1/2 (9-25 kg), rearward facing	342,98	415	398	0	0	0	0
A01000	Easy access rearward facing child seat i-Size with Isofix (0-18 kg)	595,04	720	690	0	0	0	0
	& PROTECTION							
A01251		169,42	205	197	0	0	0	0
A00604	Dog harness	111,57	135	129	0	0	0	0
A00217	Anti-theft wheel locks	53,72	65	62	0	0	0	0
A00164*	Front mud flaps	74,38	90	86	0	0	0	0
A00165*	Rear mud flaps	74,38	90	86	0	0	0	0
A00330*	Aluminium protection under the engine, the sump and the gearbox	326,45	395	379	0	0	0	0
A00228	AutoSock (snow socks)	99,17	120	115	0	0	0	0
A00227	Centrax snow chains (for 18" wheels)	326,45	395	379	0	0	0	0
WHEELS								
A00843	Winter wheel kit 18", 5 Y-Spoke Silver with winter tyres 235/60 R18	1.900,83	2.300	2.205	0	0	0	OBright/Dark/_Polesta
A01103	Winter wheel kit 18", 5 double Spoke Black/Diamond Cut with winter tyres 235/60 R18 $$	1.900,83	2.300	2.205	0	0	0	OBright/Dark/_Polesta
A00841	Winter wheel kit 19", 5 double Spoke Matt Black/Diamond Cut with winter tyres 235/55 R19	2.272,73	2.750	2.636	0	0	0	OBright/Dark/_Polesta
A01258	Winter wheel kit 20", 5 Multi Spoke Black/Diamond Cut with winter tyres $255/45~R20$	2.603,31	3.150	3.020	0	0	0	OBright/Dark/_Polesta
A01019	Winter wheel kit 20", 5 double Spoke Matt Tech Black/Diamond Cut with winter tyres 255/45 R20	2.603,31	3.150	3.020	0	0	0	OBright/Dark/_Polesta
A01257	Winter wheel kit 21", 5 double Spoke Black/Diamond Cut with winter tyres 255/40 R21	3.181,82	3.850	3.691	0	0	0	OBright/Dark/_Polesta
A01285	Winter wheel kit 21", 5 Y-Spoke Black Polished with winter tyres 255/40 R21	3.801,65	4.600	4.410	-	_	-	_Bright/Dark/OPolesta
A01021	Winter wheel kit 22", 10 branches ouvertes Black/Diamond Cut with winter tyres 265/35 R22	3.636,36	4.400	4.218	0	0	0	OBright/Dark/_Polesta
A01220	Winter wheel kit 22", 5 Y-branches Black Polished with winter tyres 265/35 R22	4.132,23	5.000	4.793	-	-	-	_Bright/Dark/OPolesta

^{*}Accessories that impact on the weight and aerodynamics of the car and consequently the fuel consumption and ${\rm CO_2}$ emissions measured in accordance with the WLTP.

 $\label{eq:option} O = Option \ | \ - = Not \ available \ | \ Bright/Dark = Only \ for \ Bright/Dark \ | \\ Polestar = Only \ for \ Polestar \ Engineered$



EXTENDED SERVICES

VOLVO CAR EXTENDED WARRANTY

Drive with peace of mind

When you buy a Volvo, you are choosing top quality, safety and reliability. Not only because you are buying a quality vehicle, but also because your Volvo dealer offers you the best service.

An extension of the factory guarantee protects you against high costs in the event of unexpected defects. Thanks to the very comprehensive coverage, you can drive your Volvo for an additional 3 years without any worries when your Volvo manufacturer's warranty expires after 2 years.

Volvo Car Extended Warranty protects you against unforeseen repair costs, even after the volvo manufacturer's warranty has expired.

GUARANTEED LIQUIDITY IN CASE OF REPAIRS

And extensive repair costs reimbursement outside the manufacturer's warranty

VALID ANYWHERE IN EUROPE

The extended warranty can also be transferred to the next owner

USE OF GENUINE VOLVO PARTS

And repaired by Volvo-trained personnel: your Volvo remains in optimal condition

		List price € excl. VAT	List price € incl. VAT BE	List price € incl. VAT LU	XC60
EXTENDED	WARRANTY				
A00906	Volvo Car Extended Warranty + 1 year, limited to 200.000 km	574,38	695	666	0
A00907	Volvo Car Extended Warranty + 2 years, limited to 200.000 km	1.115,70	1.350	1.294	0
A00908	Volvo Car Extended Warranty + 3 years, limited to 200.000 km	1.648,76	1.995	1.913	0

O = Option

VOLVO CAR SERVICE PLAN

Plan in advance for a greater peace of mind

Rest assured with Volvo Cars' official maintenance programme. You pay a one-time premium when you sign the Volvo Car Service Plan contract and you no longer have to worry about the maintainance of your Volvo. Our technicians, trained by us, will maintain your car and keep it in perfect condition for years. All parts to be replaced, according to Volvo's official maintenance schedule, are included. So you'll never be faced with financial surprises.

VOLVO CAR SERVICE PLAN

- Volvo Genuine Service according to schedules maintainance intervals
 - health-check
 - software update
 - renewal of your Volvo Assistance
 - windshield washer fluid top-up 2x/year
 - car wash, if available at the chosen Volvo authorised workshop

VOLVO CAR SERVICE PLAN PLUS

An extension of the Service Plan that also includes the following wear parts:

- brake pads
- brake discs
- wiper blades
- 12V battery

		List price € excl. VAT	List price € incl. VAT BE	List price € incl. VAT LU	XC60
SERVICE P	LAN				
A00739	Volvo Car Service Plan 3 years, limited to 90.000 km	1.152,89	1.395	1.337	0
A00973	Volvo Car Service Plan 4 years, limited to 120.000 km	1.814,05	2.195	2.104	0
A00740	Volvo Car Service Plan 5 years, limited to 150.000 km	2.198,35	2.660	2.550	0
A00741	Volvo Car Service Plan Plus 3 years, limited to 90.000 km	1.595,04	1.930	1.850	0
A00974	Volvo Car Service Plan Plus 4 years, limited to 120.000 km	2.991,74	3.620	3.470	0
A00742	Volvo Car Service Plan Plus 5 years, limited to 150.000 km	3.500,00	4.235	4.060	0

DELIVERY PACK

VOLVO CAR DELIVERY PACK

Enjoy a personalized delivery

The delivery of a new car is a special moment. And Volvo makes this moment even more special. With the Delivery Pack, we provide a personalized unveiling of your new Volvo followed by a detailed explanation during and after delivery. Of course, we make sure your car is fully roadworthy and equipped to enjoy the Volvo experience right away.



- 5 safety vests
- fire extinguisher
- warning triangle
- front numberplate
- 20 liters of petrol and/or car charged to at least 80%
- detailed explanation of all car features
 - Volvo Cars app setup
- car delivered under cover with personalized nameplate
- 1 hour follow-up meeting for all your questions after delivery

	List price € excl. VAT	List price € incl. VAT BE	List price € incl. VAT LU
DELIVERY PACK			
DELIV01 Volvo Car Delivery Pack	371,90	450	431

TECHNICAL SPECIFICATIONS

ENGINE	T6 AWD	T8 AWD
Engine code	B4204T52 (H1)	B4204T56 (H5)
Engine type	Plug-in hybrid petrol	Plug-in hybrid petrol
Electric engine battery	Lithium-ion 426V	Lithium-ion 426V
Battery energy capacity (nominal) kWh	18,8	18,8
Battery energy capacity (usable) kWh	14,7	14,7
Max. capacity kW/hp/rpm	186/253/5.500 + 107/145/15.900	228/310/6.000 + 107/145/15.900
Max. torque Nm/rpm	350/2.500-5.000 + 309/0-3.280	400/3.000-4.800 + 309/0-3.280
Cylinders/valves/taxable horsepower	4 cylinder line/16/11	4 cylinder line/16/11
Supercharge	Turbo & 40kW starter/generator	Turbo & 40kW starter/generator
Cubic capacity (cc)	1.969	1.969
Bore & stroke (mm)	82 x 93,2	82 x 93,2
Compression ratio	10,3:1	10,3:1
Emissions standard	EURO 6d	EURO 6d
TRANSMISSION		
Motricity	Front wheel drive (combustion engine) & Rear wheel drive (electric motor)	Front wheel drive (combustion engine) & Rear wheel drive (electric motor)
Gearbox	Automatic 8-speed	Automatic 8-speed
PERFORMANCES		·
Acceleration 0-100 km/h (sec)	5,7	4,9
Top speed (km/h)	180 / 140 (PURE mode)	180 / 140 (PURE mode)
RECHARGE		
On-board charger (kW)	6,4 (2 phase)	6,4 (2 phase)
Charge time 0-100% (16A/10A) 230V (hours)	3/4	3/4
EMISSIONS AND CONSUMPTION ACCORDING TO WLTP *		
Fuel consumption (combined) I/100 km	1,0 - 1,3	1,0 - 1,3
Electric power consumption (combined) kWh/100km	19,2 - 21,2	19,4 - 21,2
Electric range (City) km	95 - 83	95 - 83
Electric range (combined) km	78 - 67	77 - 67
CO ₂ emissions (combined) g/km	23 - 30	24 - 30
WEIGHTS AND MEASURES		
Min. curb weight (kg)	2.093	2.093
Running order weight (kg)	2.163	2.163
Max. total weight (kg)	2.660	2.660
Max. braked / unbraked trailer (kg)	2.250 / 750	2.250 / 750
Max. roof load capacity (kg)	100	100
Largest load volume with bench seat back folded down ISO V214-1 (incl. V209) (liters)	1.395	1.395
Load compartment volume ISO V214-2 (incl. V209) (liters)	598	598
Load compartment volume under luggage cover ISO V211-2 (incl. V209) (liters)	468	468
Volume under load compartment floor (with/without spare wheel) ISO V209 (liters)	-/18	-/18
Fuel tank capacity (litres)	71	71
Adblue tank capacity (litres)	-	-

DIMENSIONS	
EXTERIOR	
Length x width x height (empty) on B4 (AWD)	470,8 x 190,2-193,9 x 166,0 cm
Length x width x height (empty) on T6/T8 AWD	470,8 x 190,2-193,9 x 165,6 cm
Wheelbase	286,5 cm
Front track with 18"-19" / 20" / 21" / 22"	165,3 / 164,9 / 165,5 / 166,8 cm
Rear track with 18"-19" / 20" / 21" / 22"	165,7 / 165,3 / 165,9 / 167,3 cm
Turning circle between curbs	11,4 m
Ground clearance (driver included)(standard / with suspension) / Fording depth on B4 (AWD)	21,4 / 20,9 / 40,0 cm
Ground clearance (driver included) / Fording depth on T6/T8 AWD	20,5 / 40,0 cm
INTERIOR	
Headroom with sunroof front/rear	96,6 / 96,6 cm
Headroom without sunroof front/rear	99,4 / 98,8 cm
Shoulder room front/rear	147,8 / 143,0 cm
Leg room front/rear	105,5 / 96,5 cm
Min./max. length luggage compartment rear seats-tailgate	75,8 / 96,0 cm
Min./max. length luggage compartment front seats-tailgate	161,6 / 174,6 cm
Height luggage compartment	77,6 cm
Lifting height	61,6 cm
Width luggage compartment between wheel arches	105,5 cm
Min./Max. width tailgate opening	90,5 / 101,0 cm

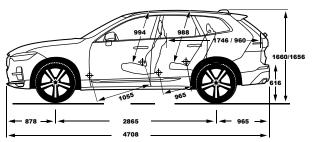
^{*} Consumption and emission trials conducted in conditions monitored by a test body approved in accordance with the World Harmonised Light Vehicle Test Procedure ("WLTP") (EURO 6d) emissions standard), a more realistic procedure for measuring the fuel consumption and CO₂ emissions of the car. The WLTP replaces the New European Driving Cycle test procedure, "NEDC", and takes account of the options and certain accessories in the car which have an impact on the weight and aerodynamics of the vehicle. In addition to fuel efficiency, driving behaviour and other non-technical factors can also result in higher fuel consumption and CO₂ emissions from the car in practice.

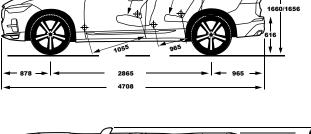
from the car in practice. The CO_2 emissions are displayed within a range of values with the lowest possible value and the highest possible value depending on the options and accessories chosen, that is standard equipment (the lowest) compared with full-option equipment (the highest).

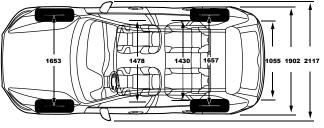
Cubic capacity (cc) 1,969 1,969 1,969 Bore & stroke (mm) 82 x 93,2 82 x 93,2 82 x 93,2 Compression ratio 10,5:1 15,8:1 15,8:1 Emissions standard EURO 6d EURO 6d EURO 6d TRANSMISSION Motivated of Market (Property Market) All wheel drive All wheel drive Gearbox Automatic 8-speed Automatic 8-speed Automatic 8-speed PERFORMANCES Acceleration O-100 km/h (sec) 8,1 8,3 8,3 RECHARGE On-board charger (kW) - - - - Charge time 0-100% (16A/10A) 230V (hours) - - - - EIGE (kW) - - - - Charge (inc) (16A/10A) 230V (hours) - - - - EIGE (kW) - - - - EIGE (inc) (16A/10A) 230V (hours) 7,7 -8,4 6,1 - 6,7 6,4 - 7,2	ENGINE	B4	B4 diesel	B4 AWD
Engine byee				
Electric engine battery Lithium-ion 48V	•			
Battery energy capacity (nominal) kWh 0,4 0,4 0,4 Battery energy capacity (nominal) kWh 1,5/197/4.800 - 5,400 + 8,5/197/4.000 + 10/11/3.000 -				
Battery nergy capatrly (sable) kWh Max. capacity kWh/ny/pm 165/1974.800-5.400+ 145/1974.000+10/14/3.000 145/1974.000+10/14/3.000 Max. torque kNn/ypm 300/1.500-4.200+3072.250 420/1.750-2.750 420/1.750-2.750 Cylinder-yclwsey/axable horsepower 4-ydinder ling/16/11 4-ydinde	,			
Max. capacity WM/hg/rpm 45/197/4,800-5,400+ 8,15/197/4,000+10/14/3,000 15/197/4,000+10/14/3,000 Max. torque Nm/rpm 3001/1500-4,200+30/2,250 4201/150-2/50 4201/150-2/50 Cylinder (volwey/kawsk/saxable horspower) 4 vylinder line/16/11 4 vylinder line/16/11 4 vylinder line/16/11 Supercharge 1706 1,969 1,969 1,969 Bore & Stroke (mm) 82 v. 93,2 82 v. 93,2 82 v. 93,2 Compression ratio 1,051 1,881 1,861 Emissions standard EURO 6d EURO 6d 1200 Gearbox Pront wheel drive All wheel drive All wheel drive Gearbox Burnal (Mirch) 8,1 8,3 8,3 Acceleration 0-100 km/h (sec) 8,1 8,3 8,3 8,3 PERFORMANCES 10-5 8,2 8,3 8,3 RECHARGE 10-5 9,2 8,3 8,3 RECHARGE 10-5 9,2 9,2 8,3 RECHARGE 10-5 9,2 9,2 9,2 Electric proper (, , , , , , ,	0,4	,	0,4
		-		-
Cylinders/valves/taxable horsepower 4 cylinder line/16/11 5 cylinder line/16/11 7 cylinder line/16/12 7 cylinder line/16/11 7 cylinder line/16/1	Max. capacity kW/hp/rpm		145/197/4.000 + 10/14/3.000	145/197/4.000 + 10/14/3.000
Supercharge Turb & 48V starter/generator Twin Turbo & 48V starter	Max. torque Nm/rpm	300/1.500-4.200 + 30/2.250	420/1.750-2.750	420/1.750-2.750
Cubic capacity (cc) 1,969 1,969 1,969 Bore & stroke (mm) 82 x 93,2 82 x 93,2 82 x 93,2 Compression ratio 10,5:1 15,8:1 15,8:1 Emissions standard EURO 6d EURO 6d EURO 6d TRANSMISSION Motivated of Market (Property Market) All wheel drive All wheel drive Gearbox Automatic 8-speed Automatic 8-speed Automatic 8-speed PERFORMANCES Acceleration O-100 km/h (sec) 8,1 8,3 8,3 RECHARGE On-board charger (kW) - - - - Charge time 0-100% (16A/10A) 230V (hours) - - - - EIGE (kW) - - - - Charge (inc) (16A/10A) 230V (hours) - - - - EIGE (kW) - - - - EIGE (inc) (16A/10A) 230V (hours) 7,7 -8,4 6,1 - 6,7 6,4 - 7,2	Cylinders/valves/taxable horsepower	4 cylinder line/16/11	4 cylinder line/16/11	4 cylinder line/16/11
Bore & stroke (mm) 82 x 93,2 82 x 93,2 82 x 93,2 Compression ratio 10,51 15,61 15,61 Emissions standard EURO 6d EURO 6d EURO 6d TEANSMISSION Tront wheel drive Front wheel drive All wheel drive Gearbox Automatic 8-speed Automatic 8-speed All wheel drive FORFORMANCES Tront wheel drive All wheel drive Acceleration 0-100 km/h (sec) 8,1 8,3 8,3 Acceleration 0-100 km/h (sec) 80 180 180 RECHARGE TO-board charger (km/h) 2 2 2 Change time of 100% (164/10A) 230W (hours) 2 2 2 PELED Consumption (combined) Windowns 7,7 - 8,4 6,1 - 6,7 6,4 - 7,2 Electric prese consumption (combined) Windown 2 2 2 Electric prese consumption (combined) Windown 175 - 191 160 - 176 167 - 188 Electric prese consumption (combined) Windown 175 - 191 160 - 176 167 - 188 Electric prese (clity) km 160 - 176	Supercharge	Turbo & 48V starter/generator	Twin Turbo & 48V starter/generator	Twin Turbo & 48V starter/generator
Compression ratio 10,5:1 15,8:1 15,8:1 Emissions standard EURO 6d EURO 6d EURO 6d TRANSMISSION What the properties of the proper	Cubic capacity (cc)	1.969	1.969	1.969
Emissions standard EURO 6d EURO 6d EURO 6d TRANSMISSION Tront wheel drive Front wheel drive All wheel drive Gearbox Automatic 8-speed Automatic 8-speed Automatic 8-speed Automatic 8-speed PERFORMANCES W Ba Automatic 8-speed Automatic 8-speed Automatic 8-speed ROSE (kmylh) Ba Ba Ba Ba Ba RECEHARGE BB	Bore & stroke (mm)	82 x 93,2	82 x 93,2	82 x 93,2
RANSMISSION Front wheel drive Front wheel drive All wheel drive Gearbox Automatic 8-speed Automatic 8-speed Automatic 8-speed PERFORMANCES William 1900 (Minch) (sec) 8,1 8,3 8,3 Top speed (kinyh) 180 180 180 RECHARGE William 1900 (Minch) (sec) 2 2 4 Charge time 0-100% (fleArlox) 230V (hours) 6 2 6 4 2 Charge time 0-100% (fleArlox) 230V (hours) 7,7 - 8,4 6,1 - 6,7 6,4 - 7,2 4 EMISSIONS AND CONSUMPTION ACCORDING TOWLTP* Full consumption (combined) Wild (plot kin may be proposed) 7,7 - 8,4 6,1 - 6,7 6,4 - 7,2 4	Compression ratio	10,5:1	15,8:1	15,8:1
Motricity Front wheel drive Front wheel drive All wheel drive Gearbox Automatic 8-speed Speed 8-speed Automatic 8-speed <t< td=""><td>Emissions standard</td><td>EURO 6d</td><td>EURO 6d</td><td>EURO 6d</td></t<>	Emissions standard	EURO 6d	EURO 6d	EURO 6d
Gearbox Automatic 8-speed Automatic 8-speed 2-speed Automatic 8-speed 2-speed 2-speed Automatic 8-speed 2-speed 2-spe	TRANSMISSION			
PERFORMANCES Acceleration 0-100 km/h (sec) 8,1 8,3 8,3 Top speed (km/h) 180 180 180 RECHARGE On-board charger (kW) -	Motricity	Front wheel drive	Front wheel drive	All wheel drive
Acceleration 0-100 km/h (sec) 8,1 8,3 8,3 Top speed (km/h) 180 180 180 RECHARGE	Gearbox	Automatic 8-speed	Automatic 8-speed	Automatic 8-speed
Top speed (km/h) 180 180 180 RECHARGE Con-board charger (kW) - <t< td=""><td>PERFORMANCES</td><td></td><td>·</td><td></td></t<>	PERFORMANCES		·	
RECHARGE	Acceleration 0-100 km/h (sec)	8,1	8,3	8,3
On-board charger (kW) - - - Charge time 0-100% (16A/10A) 230V (hours) - - - EMISSIONS AND CONSUMPTION ACCORDING TO WLTP* Fuel consumption (combined) I/100 km 7,7 - 8,4 6,1 - 6,7 6,4 - 7,2 Electric power consumption (combined) kWh/100km - - - Electric power consumption (combined) kWh/100km - - - Electric range (City) km - - - - Electric range (combined) km - - - - C0_2 emissions (combined) g/km 175 - 191 160 - 176 167 - 188 - WEIGHTS AND MEASURES - - - - Win. curb weight (kg) 1.799 1.843 1.898 - Running order weight (kg) 2.400 2.460 2.540 - Max. total weight (kg) 2.300 / 750 2.300 / 750 2.400 / 750 Max. total weight (kg) 100 100 100 Max total weight (kg) 1.410 1.410 1.410 </td <td>Top speed (km/h)</td> <td>180</td> <td>180</td> <td>180</td>	Top speed (km/h)	180	180	180
Charge time 0-100% (16A/10A) 230V (hours) -	RECHARGE			
EMISSIONS AND CONSUMPTION ACCORDING TO WLTP* Fuel consumption (combined) l/100 km 7,7 - 8,4 6,1 - 6,7 6,4 - 7,2 Electric power consumption (combined) kWh/100km - - - Electric range (City) km - - - Electric range (combined) km - - - CO ₂ emissions (combined) g/km 175 - 191 160 - 176 167 - 188 WEIGHTS AND MEASURES Min. curb weight (kg) 1,799 1,843 1,898 Running order weight (kg) 1,869 1,912 1,967 Max. total weight (kg) 2,400 2,460 2,540 Max. paked / unbraked trailer (kg) 2,300 / 750 2,300 / 750 2,400 / 750 Max. roof load capacity (kg) 100 100 100 Largest load volume with bench seat back folded down ISO V214-1 (incl. V209) (liters) 4,110 1,410 Load compartment volume ISO V214-2 (incl. V209) (liters) 483 483 483 Load compartment volume under luggage cover ISO V211-2 (incl. V209) (liters) 483 483 483 Fuel	On-board charger (kW)	-	-	-
Fuel consumption (combined) I/100 km 7,7 - 8,4 6,1 - 6,7 6,4 - 7,2 Electric power consumption (combined) kWh/100km - - - Electric range (City) km - - - Electric range (combined) km - - - Electric range (combined) g/km 15-191 160-176 167-188 WEIGHTS AND MEASURES Min. curb weight (kg) 1.799 1.843 1.898 Running order weight (kg) 2.400 2.460 2.540 Max. total weight (kg) 2.300 / 750 2.300 / 750 2.400 / 750 Max. rore load capacity (kg) 100 100 100 Max. rore load capacity (kg) 100 1.410 1.410 Largest load volume with bench seat back folded down ISO V214-1 (str. V209) (liters) 483 483 483 Load compartment volume ISO V214-2 (incl. V209) (liters) 483 483 483 Load compartment floor (with/without spare wheel) ISO V209 25/28 25/28 25/28 Fuel tank capacity (litres) 71 71 71 71 <td>Charge time 0-100% (16A/10A) 230V (hours)</td> <td>-</td> <td>-</td> <td>-</td>	Charge time 0-100% (16A/10A) 230V (hours)	-	-	-
Electric power consumption (combined) kWh/100km - - - Electric range (City) km - - - Electric range (combined) km - - - CO2 emissions (combined) g/km 175 - 191 160 - 176 167 - 188 WEIGHTS AND MEASURES Min. curb weight (kg) 1.799 1.843 1.898 Running order weight (kg) 1.869 1.912 1.997 Max. total weight (kg) 2.400 2.460 2.540 Max. braked / unbraked trailer (kg) 2.300 / 750 2.300 / 750 2.400 / 750 Max. roof load capacity (kg) 100 100 100 Largest load volume with bench seat back folded down ISO V214-1 (incl. V209) (liters) 1.410 1.410 1.410 Load compartment volume ISO V214-2 (incl. V209) (liters) 483 483 483 Volume under load compartment floor (with/without spare wheel) ISO V209 25 / 28 25 / 28 25 / 28 Fuel tank capacity (litres) 71 71 71 71 71	EMISSIONS AND CONSUMPTION ACCORDING TO WLTP *			
Electric power consumption (combined) kWh/100km - - - Electric range (City) km - - - Electric range (combined) km - - - CO2 emissions (combined) g/km 175 - 191 160 - 176 167 - 188 WEIGHTS AND MEASURES Min. curb weight (kg) 1.799 1.843 1.898 Running order weight (kg) 1.869 1.912 1.967 Max. total weight (kg) 2.400 2.460 2.540 Max. braked / unbraked trailer (kg) 2.300 / 750 2.300 / 750 2.400 / 750 Max. roof load capacity (kg) 100 100 100 Largest load volume with bench seat back folded down ISO V214-1 (incl. V209) (liters) 1.410 1.410 1.410 Load compartment volume ISO V214-2 (incl. V209) (liters) 483 483 483 Volume under load compartment floor (with/without spare wheel) ISO V209 25 / 28 25 / 28 25 / 28 Fuel tank capacity (litres) 71 71 71 71	Fuel consumption (combined) I/100 km	7,7 - 8,4	6,1 - 6,7	6,4 - 7,2
Electric range (City) km - - - Electric range (combined) km - - - CO2 emissions (combined) g/km 175 - 191 160 - 176 167 - 188 WEIGHTS AND MEASURES Min. curb weight (kg) 1.799 1.843 1.898 Running order weight (kg) 1.869 1.912 1.967 Max. total weight (kg) 2.400 2.460 2.540 Max. braked / unbraked trailer (kg) 2.300 / 750 2.300 / 750 2.400 / 750 Max. roof load capacity (kg) 100 100 100 Largest load volume with bench seat back folded down ISO V214-1 (incl. V209) (liters) 613 613 613 Load compartment volume ISO V214-2 (incl. V209) (liters) 483 483 483 Volume under load compartment floor (with/without spare wheel) ISO V209 25 / 28 25 / 28 25 / 28 Fuel tank capacity (litres) 71 71 71 71	Electric power consumption (combined) kWh/100km	-	-	-
Electric range (combined) km - - - CO2 emissions (combined) g/km 175 - 191 160 - 176 167 - 188 WEIGHTS AND MEASURES Min. curb weight (kg) 1.799 1.843 1.898 Running order weight (kg) 1.869 1.912 1.967 Max. total weight (kg) 2.400 2.460 2.540 Max. braked / unbraked trailer (kg) 2.300 / 750 2.300 / 750 2.400 / 750 Max. roof load capacity (kg) 100 100 100 Largest load volume with bench seat back folded down ISO V214-1 (incl. V209) (liters) 1.410 1.410 1.410 Load compartment volume ISO V214-2 (incl. V209) (liters) 613 483 483 Volume under load compartment floor (with/without spare wheel) ISO V209 (liters) 25 / 28 25 / 28 25 / 28 Fuel tank capacity (litres) 71 71 71 71 71		-	-	-
CO2 emissions (combined) g/km 175 - 191 160 - 176 167 - 188 WEIGHTS AND MEASURES WEIGHTS AND MEASURES 1.843 1.898 Min. curb weight (kg) 1.869 1.912 1.967 Max. total weight (kg) 2.400 2.460 2.540 Max. braked / unbraked trailer (kg) 2.300 / 750 2.300 / 750 2.400 / 750 Max. roof load capacity (kg) 100 100 100 Largest load volume with bench seat back folded down ISO V214-1 (incl. V209) (liters) 1.410 1.410 1.410 Load compartment volume ISO V214-2 (incl. V209) (liters) 613 613 613 Load compartment volume under luggage cover ISO V211-2 (incl. V209) (liters) 483 483 Volume under load compartment floor (with/without spare wheel) ISO V209 (liters) 25 / 28 25 / 28 25 / 28 Fuel tank capacity (litres) 71 71 71 71 71	0 1 7	=	_	-
WEIGHTS AND MEASURES Min. curb weight (kg) 1.799 1.843 1.898 Running order weight (kg) 1.869 1.912 1.967 Max. total weight (kg) 2.400 2.460 2.540 Max. braked / unbraked trailer (kg) 2.300 / 750 2.300 / 750 2.400 / 750 Max. roof load capacity (kg) 100 100 100 Largest load volume with bench seat back folded down ISO V214-1 (incl. V209) (liters) 1.410 1.410 1.410 Load compartment volume ISO V214-2 (incl. V209) (liters) 613 613 613 613 Load compartment volume under luggage cover ISO V211-2 (incl. V209) (liters) 483 483 483 Volume under load compartment floor (with/without spare wheel) ISO V209 (liters) 25 / 28 25 / 28 25 / 28 Fuel tank capacity (litres) 71 71 71 71 71		175 - 191	160 - 176	167 - 188
Min. curb weight (kg) 1.799 1.843 1.898 Running order weight (kg) 1.869 1.912 1.967 Max. total weight (kg) 2.400 2.460 2.540 Max. braked / unbraked trailer (kg) 2.300 / 750 2.300 / 750 2.400 / 750 Max. roof load capacity (kg) 100 100 100 Largest load volume with bench seat back folded down ISO V214-1 (incl. V209) (liters) 1.410 1.410 1.410 Load compartment volume ISO V214-2 (incl. V209) (liters) 613 613 613 Load compartment volume under luggage cover ISO V211-2 (incl. V209) (liters) 483 483 483 Volume under load compartment floor (with/without spare wheel) ISO V209 (liters) 25 / 28 25 / 28 25 / 28 Fuel tank capacity (litres) 71 71 71 71 71				
Running order weight (kg) 1.869 1.912 1.967 Max. total weight (kg) 2.400 2.460 2.540 Max. braked / unbraked trailer (kg) 2.300 / 750 2.300 / 750 2.400 / 750 Max. roof load capacity (kg) 100 100 100 Largest load volume with bench seat back folded down ISO V214-1 (incl. V209) (liters) 1.410 1.410 1.410 Load compartment volume ISO V214-2 (incl. V209) (liters) 613 613 613 613 Load compartment volume under luggage cover ISO V211-2 (incl. V209) (liters) 483 483 483 Volume under load compartment floor (with/without spare wheel) ISO V209 (liters) 25 / 28 25 / 28 25 / 28 Fuel tank capacity (litres) 71 71 71 71 71		1.799	1.843	1.898
Max. total weight (kg) 2.400 2.460 2.540 Max. braked / unbraked trailer (kg) 2.300 / 750 2.300 / 750 2.400 / 750 Max. roof load capacity (kg) 100 100 100 Largest load volume with bench seat back folded down ISO V214-1 (incl. V209) (liters) 1.410 1.410 1.410 Load compartment volume ISO V214-2 (incl. V209) (liters) 613 613 613 Load compartment volume under luggage cover ISO V211-2 (incl. V209) (liters) 483 483 483 Volume under load compartment floor (with/without spare wheel) ISO V209 (liters) 25 / 28 25 / 28 25 / 28 Fuel tank capacity (litres) 71 71 71 71 71	0 10			
Max. braked / unbraked trailer (kg) 2.300 / 750 2.300 / 750 2.400 / 750 Max. roof load capacity (kg) 100 100 100 Largest load volume with bench seat back folded down ISO V214-1 (incl. V209) (liters) 1.410 1.410 1.410 Load compartment volume ISO V214-2 (incl. V209) (liters) 613 613 613 Load compartment volume under luggage cover ISO V211-2 (incl. V209) (liters) 483 483 483 Volume under load compartment floor (with/without spare wheel) ISO V209 25 / 28 25 / 28 25 / 28 Fuel tank capacity (litres) 71 71 71 71	0 0 0			
Max. roof load capacity (kg)100100100Largest load volume with bench seat back folded down ISO V214-1 (incl. V209) (liters)1.4101.4101.410Load compartment volume ISO V214-2 (incl. V209) (liters)613613613Load compartment volume under luggage cover ISO V211-2 (incl. V209) (liters)483483483Volume under load compartment floor (with/without spare wheel) ISO V20925 / 2825 / 2825 / 28Fuel tank capacity (litres)71717171				
Largest load volume with bench seat back folded down ISO V214-1 1.410 1.		<u>:</u>	<u>.</u>	
Load compartment volume ISO V214-2 (incl. V209) (liters) 613 613 613 613 Load compartment volume under luggage cover ISO V211-2 (incl. V209) (liters) 483 483 483 Volume under load compartment floor (with/without spare wheel) ISO V209 25 / 28 25 / 28 25 / 28 Fuel tank capacity (litres) 71 71 71 71 71	Largest load volume with bench seat back folded down ISO V214-1			
Load compartment volume under luggage cover ISO V211-2 (incl. V209) (liters) 483 483 483 Volume under load compartment floor (with/without spare wheel) ISO V209 25 / 28 Fuel tank capacity (litres) 71 71 71 71 71	· · · · · · · · · · · · · · · · · · ·	613	613	613
Volume under load compartment floor (with/without spare wheel) ISO V209 25 / 28 25 / 28 25 / 28 (liters) Fuel tank capacity (litres) 71 71 71 71				
Fuel tank capacity (litres) 71 71 71	Volume under load compartment floor (with/without spare wheel) ISO V209			
	· · ·	71	71	71
	Adblue tank capacity (litres)	-	11,5	11,5

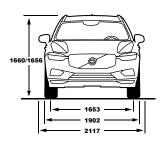
SPECIFIC WARRANTY

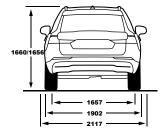
SPECIFIC WARRANTY
VOLVO RECHARGE:
426V batterie warranty: the batteries
undergo normal wear depending on age
and use. If the battery capacity falls below
65% of the original state within 5 years or
100.000 km (whichever is reached first) and
below 55% between 5-8 years or 100.000160.000 km (whichever is reached first), the
battery will be replaced under guarantee.











O L V

Some of the information in this brochure may be incorrect due to changes to the product specifications introduced after the brochure was published, in particular CO₂ emissions and fuel consumption figures. Volvo Car Belux reserves the right to make changes to the prices, colours, materials, specifications and models at any time without prior notice. The images shown are for information purposes only and $\frac{1}{2}$ may differ from the actual product. Certain equipment, options or accessories described or shown are available at an additional cost. All list prices in this brochure are recommended resale prices. VAT applicable is 21% for Belgium and 16% for the Grand Duchy of Luxembourg. Ask your Volvo distributor for the latest information before ordering.

The prices for accessories always include fitting (unless otherwise specified) and (where applicable) Recupel (for Belgium) or Ecotrel (for the Grand Duchy of Luxembourg). Recommended prices for wheel kits (composed of 4 complete wheels with rims and tyres) always include environmental contribution (Recytyre for Belgium), but without fitting and software update (if needed).

Further information, specifications and conditions relating to our Volvo Car Extended Services is available in Dutch and French and can be found at volvocars.be/extendedservices-nl, volvocars.be/ extendedservices-frorvolvocars.lu/extendedservices.

The price of the car includes access to the following digital services for a period of 4 years after the start of the data subscription: Google Assistant, Google Maps, Google Play Store, the Volvo Cars app remote functions and data for the above services. After that period a paid prolongment or renewal will

 $Environmental\ information\ [Royal\ Decree\ 19/03/2004]: all\ self-respecting\ Volvo\ drivers\ put\ safety\ first.$ R.P.: Florent Andrieu - Registered address/head office: Volvo Car Belgium nv, Avenue John Kennedy 25, B-9000 Ghent - Place of business: Volvo Car Belux - VAT no.: BE 0420.383.548

VOLVOCARS.BE/.LU 2023 - V02.MY24







